# Linear and Quadratic Finite Elements for a Moving Mesh Method

Ву

Muhammad Akram

Supervised By

Professor Mike Baines

A dissertation submitted to the Department of Mathematics, the University of RAikuhammaRAiku(k)dr8rlhe

# **Declaration**

I hereby declare that this dissertation has not been accepted in substance for any degree and not being concurrently submitted for any other degree.

I confirm that this is my own work and the use of all materials from other sources has been properly and fully acknowledged.

Muhammad Akram

Candidate's Signature

Supervisor's Signature

## **Abstract**

In this Dissertation linear and quadratic finite elements are used to produce numerical approximation to the solutions of first order di erential equations which arise in a moving mesh finite element method. The behaviour of the moving mesh velocity is investigated in detail and is compared these results with the existing exact solutions to investigate the e ect of the moving boundaries and provided the error analysis in both linear and quadratic cases.

# Acknowledgements

All praise is to almighty Allah, who deserves all praises alone. It is only his blessing, which enables me to reach this zenith of in the field of Mathematics. I am highly grateful to many individuals who contributed in various ways to the completion of this research project. First of all I would like to thanks my most competent, knowledgeable and co-operative supervisor, Professor Mike Baines for his remarkable help, valuable suggestions, guidance, engagement, patience and sincere personal involment in my work throughout the course of my study. I would like to express my gratitude to my siblings and friends who helped me at the various stages of my study. I am also thankful to everybody who turneds.racs.rabodydthrou44(am9r(Ic(h)1(Ic(h)b8(t

# **Contents**

D	eclar	ation	3
Al	bstra	nct	4
A	ckno	wledgements	5
1	Intr	roduction	12
	1.1	Moving mesh velocity equation	12
	1.2	Weak Form	13
	1.3	Alternative approach	14
	1.4	Finite elements for a first order Di erential Equations	15
	1.5	Outline of the Dissertation	17
2	Fini	ite Elements for Second order Equations	18
	2 1	Rasic Finite Flements	

CONTENTS	7

		2.2.2	Quadratic Finite Elements	24
3	ΑТ	est Pr	oblem	25
	3.1	Linear	Finite Elements	26
	3.2	Quadr	atic Finite Element Method	31
		3.2.1	Solution for Two Elements	31
		3.2.2	Solution for Four Elements	33
		3.2.3	Soluiton for Eight and sixteen Elements	35
	3.3	A Mor	re General 1-D Di erential Equation	38
		3.3.1	Linear Finite Elements	38
		3.3.2	Quadratic Finite Elements	41
4	Rec	overy	of the Solution to the first order Problem	43
	4.1	Discor	ntinuous Solution (by di erentiation)	43
	4.2	Contin	nuous Solution	44
		4.2.1	Least Squares for Linears	44
		4.2.2	For Quadratics	45
	4.3	Linear	Elements	45
	4.4	Quadr	atic Elements	48
5	Disc	cussion	1	53
	5.1	Exact	solution for y	53
	5.2	Result	S	55
		5.2.1	Linear and Quadratic continuous Solution for y (Problem-1)	55
		5.2.2	Linear and Quadratic continuous Solution for y (Problem-2)	59
	5.3	Conclu	usion	60
	5.4	Future	e Work	61
Bi	bliog	ıraphy		62

# List of Figures

2.1	Linear finite elements for one element	19
2.2	Quadratic finite elements for one element	19
3.1	Shows matrices assembly for more elements	25
3.2	linear finite elements for one element	27
3.3	Linear finite element for Two elements	28
3.4	Linear finite element for Four elements	29
3.5	Linear finite element for eight elements	30
3.6	Linear finite element for sixteen elements	31
3.7	Quadratic finite element for Two elements	32
3.8	Quadratic finite element for Four elements	33
3.9	Quadratic finite element for eight elements	35
3.10	Quadratic finite element for sixteen elements	36
5.1	Graphs showing the results for linear and quadratic finite elements of first	
	test problem for 2 and 4 elemets	55
5.2	Graphs showing the results for linear and quadratic finite elements of first	
	test problem for 8 and 16 elemets	56
5.3	Graphs showing the results for linear and quadratic finite elements of first test problem for 2 and 4 elemets	57
5.4	Graphs showing the results for linear and quadratic finite elements of first	57
J. <del>4</del>	test problem for 8 and 16 elemets.	58

LIST OF FIGURES	9

5.5	Graphs showing the results for linear and quadratic finite elements of second test problem for 2 and 4 elemets	59
5.6	Graphs showing the results for linear and quadratic finite elements of second test problem for 8 and 16 elemets.	60

# List of Tables

3.1	Results for	equation	$\frac{d^2u}{dx^2} = x$ and $x^2$ for one Element	27
3.2	Results for	equation	$\frac{d^2u}{dx^2} = x$ and $x^2$ of Two Element	28
3.3	Results for	equation	$\frac{d^2u}{dx^2} = x$ and $x^2$ of Four Element	30
3.4	Results for	equation	$\frac{d^2u}{dx^2} = x^2$ of Eight Element	30
3.5	Results for	equation	$\frac{d^2u}{dx^2} = x^2$ of Sixteen Element	31
3.6	Results for	equation	$\frac{d^2u}{dx^2} = x$ and $x^2$ for Two Element	33
3.7	Results for	equation	$\frac{d^2 u}{dx^2} = x$ and $x^2$ for Four Element	35
3.8	Results for	equation	$\frac{d^2 u}{dx^2} = x$ and $x^2$ for eight Element	36
3.9	Results for	equation	$\frac{d^2u}{dx^2} = x$ and $x^2$ for sixteen Element	37
3.10	Results for	equation	$-\frac{d}{dx}\left((2x+1)\frac{du}{dx}\right) = x^2$ for One Element	38
3.11	Results for	equation	$-\frac{d}{dx}\left((2x+1)\frac{du}{dx}\right) = x^2$ for Two Element	39
3.12	Results for	equation	$-\frac{d}{dx}\left((2x+1)\frac{du}{dx}\right) = x^2$ for Four Element	40
3.13	Results for	equation	$-\frac{d}{dx}\left((2x+1)\frac{du}{dx}\right)=x^2$ for Two Element.	

LIST OF TABLES 11

4.6	Results by solving equation $-\frac{d}{dx}((2x+1)y) = x^2$ for 4 elements	47
4.7	Results by solving equation $-\frac{d}{dx}((2x+1)y) = x^2$ for 8 elements	47
4.8	Results by solving equation $-\frac{d}{dx}((2x+1)y) = x^2$ for 16 elements	48
4.9	Results by solving equation $\frac{dy}{dx}$ with $f(x) = x$ and $f(x) = x^2$ for 2 elements.	48
4.10	Results by solving equation $\frac{dy}{dx}$ with $f(x) = x$ and $f(x) = x^2$ for 4 Elements.	49
4.11	Results by solving equation $\frac{dy}{dx}$ with $f(x) = x$ and $f(x) = x^2$ for 8 Elements	49
4.12	Results by solving equation $\frac{dy}{dx}$ with $f(x) = x$ and $f(x) = x^2$ for 16 Elements.	50
4.13	Results by solving equation $-\frac{d}{dx}((2x + 1)y) = x^2$ for 2G1001-415.636-35.865cm	n0.000.000.5-4Tfff((2

## Chapter 1

# Introduction

This dissertation concerns the finite element solution of first order differential equations. It is well known that the standard finite element method is not well suited to  $\frac{dy}{dx} = f(x)$  in (0,1) with y(0) = 1, due to the insumicient boundary conditions and differential culty of inverting the element matrix, leading to various kinds of regularisations in the literature.

There are many applications in which first order equations arise, notably in steady state fluid mechanics. The motivation in this dissertation, however comes from a moving mesh method for time-dependent Partial Di erential Equations (PDEs).

The strategy is to replace the first order di erential equation by a second order one with an artificial boundary condition, giving  $(\frac{dy}{dx} = \frac{d^2u}{dx^2} = f(x))$  with  $\frac{du}{dx}(0) = 1$  and u(1) = 0) a problem which is well suited to the finite element approach. It then remains to recover the solution of the first order equation from the finite element solution obtained. In moving mesh applications this has to be a continous function.

The moving mesh work is new in this field and therefore, there is a limited amount of information available in existing literature. Due to the nature of this dissertation, the majority of the preliminary work is based on programming.

#### 1.1 Moving mesh velocity equation

A moving mesh approach to solving the Partial Di erential Equation (PDE)

$$\frac{p}{t} = L_X p$$

1.2. WEAK FORM 13

where  $L_x$  is a partial operator, is to use conservation of the integral of p to move the mesh,

$$\frac{d}{dt} \int_0^{\hat{x}(t)} p dx = 0$$

By Leibnitz' Integral Rule [

for the vector of velocities Y, where B is a matrix with entries

$$B_{ij} = \int_{a}^{b} p \frac{d_{i}}{dx} j dx$$

This is an unsymmetric matrix, similar to an anti-symmetric matrix, and discult to invert.

#### 1.3 Alternative approach

An alternative approach is to write  $y = \frac{du}{dx}$  where u is a velocity potential, giving the second order equation

$$-\frac{d}{dx}(p\frac{du}{dx}) = L_x p$$

with weak form

$$-\int_{a}^{b} \frac{d}{dx} \left( p \frac{du}{dx} \right) = \int_{a}^{b} L_{x} p dx$$

giving, after integration by parts

$$- i \rho \frac{dU}{dx} / a + \rho \frac{d}{dx} \left( \sum_{jj} \right)^{a}$$

#### 15

### 1.4 Finite elements for a first order Di erential Equations

Consider solving the first order di erential equation problem

$$\frac{dy}{dx} = f(x), \qquad y(0) = 1 \tag{1.1}$$

in (0,1) by the Finite Element method. The weak form is

$$\int_0^1 i \frac{dy}{dx} = f(x)$$

Replace i = i(x) by piecewise linear or quadratic basis functions and expand

$$y \quad Y = \sum Y_j j$$

which gives us

$$\sum_{j=0}^{1} Y_j \quad Y_j \quad \sum$$

B is badly conditioned, anti-symmetric and discult to invert. In the approach used in this dissertation, put

$$y = \frac{du}{dx}$$

and instead of solving (1.1), solve the second order equation

$$\frac{d^2 u}{dx^2} = f(x) \tag{1.3}$$

where  $\frac{du}{dx} = 1$  at x = 0 and we impose (arbitrarily) the artificial boundary condition u = 0 at x = 1. From the weak form of (1.3), we have

$$i\frac{du}{dx}\int_0^1 - \int_0^1 \frac{di}{dx}\frac{du}{dx}y = \int_0^1 f(x)dx$$

Replacing i by finite element basis functions i(x) and approximating u by

$$U = \sum_{j=0}^{N-1}$$

17

#### 1.5 Outline of the Dissertation

**Chapter Two**, is based on theory of finite elements for second order di erential equations. This chapter investigate the method of Linear Finite elements and deficencies in this method for our purpose and provides an alternative Quadratic elements method to find the numerical solution.

Chapter Three, provides the Linear and Quadratic approaches to solve the first order di erential equations as well as the Sturn-Liouiville type di erential equations. In this

# Chapter 2

# Finite Elements for Second order Equations

There are many ways to solve Partial Di erentail Equations (PDEs) numerically with advantages and disadvantages. The Finite Element Method (FEM) is a good choice for solving PDEs over complex domains, when a domain changes (as during a solid state reaction with a moving boundary), when the desired precision varies over the entire domain, or when the solution lacks smoothness. For instance, in simulations of the weather patterns on Earth, it is more important to have accurate predictions over land than over the open sea, a demand that is achievable using the finite element method.

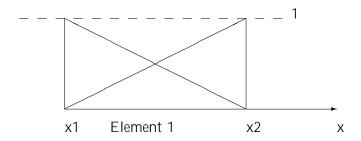


Figure 2.1: Linear finite elements for one element




Figure 2.2: Quadratic finite elements for one element

 $C^1$  and square integrable in (a,b) and integrate it, giving

$$-\int_{a}^{b} {}_{i}(x)\frac{d^{2}u}{dx^{2}}dx = \int_{a}^{b} {}_{i}(x)f(x)dx$$
 (2.2)

Now integrate left hand side of (2.2) by parts, giving

$$- i(x)\frac{du}{dx}\Big|_a^b + \int_a^b \frac{di(x)}{dx}\frac{du}{dx}dx = \int_a^b i(x)f(x)dx \qquad (2.3)$$

This is known as the weak form of the di erential equation. In equation (2.3), we only require that u, i  $H^1(a,b)$ , once di erentiable. So linear representation of such functions is allowed. Also since the integrals can be broken into subintervals, piecewise functions are

21

j = 0, N + 1 and f is load vector consisting of

$$f_{i} = \int_{X_{j-1}}^{X_{j+1}} {}_{i}(x)f(x)dx$$
 (2.10)

The first and last equations are special with basis functions which are "half hats" and are

$$\sum_{j=0}^{1} U_{j} \int_{x_{0}}^{x_{1}} d_{0}$$

First and last equations reduced to

$$-\frac{U_1-U_0}{x_1-x_0}=\int_{x_0}^{x^1} {}_0(x)f(x)dx, (i=0)$$
 (2.16)

and

$$\frac{U_{N+1} - U_N}{X_{N+1} - X_N} = \int_{X_N}^{X^{N+1}} N(X)f(X)dX, (i = N+1)$$
 (2.17)

The right hand side integrals can be evaluated by numerical integration.

The sti ness matrix K is singular, which follows from the fact that the  $_i(x)$  form a partition of unity, so

$$\sum_{i=0}^{N+1} i(x) = 1 \qquad \sum_{i=0}^{N+1} \frac{di}{dx} = 0$$
 (2.18)

It means all column sums of the determinant of Matrix K are zero. By applying boundary conditions, it is possible to invert this matrix.

#### 2.1.4 Evaluation of Sti ness matrix K and Load Vector f for Quadratics

In this section we explain how can we construct solution by adding an extra node in each element as p-refinement.

There are deficiencies in linear finite elements formulation in convection-di usion problems. In such situations to examine the numerical solution of 1D convection-di usion problem discretise with quadratic shape functions as shown in figure (2.2).

First of all we establish a matrix equation for the given problem, as for linear finite elements, then the discrete solution of the problem is analysed.

As shown in figure (2.2), we consider a generic element with nodes 1, 2 and 3, where node 2 is a mid-side. With reference to the condition 0 < x < 1, the shape function of the element are

$$N_1(x) = 2(x - \frac{1}{2})(x - 1)$$
,  $N_2(x) = -4x(x - 1)$ , and  $N_3(x) = 2x(x - \frac{1}{2})$ .

We can establish an element sti ness matrix  $K^e$  of the quadratic elements [1] as follows

$$K^{e} = \int \begin{pmatrix} \frac{N_{1}}{X} \frac{N_{1}}{X} & \frac{N_{1}}{X} \frac{N_{2}}{X} & \frac{N_{1}}{X} \frac{N_{3}}{X} \\ \frac{N_{2}}{X} \frac{N_{1}}{X} & \frac{N_{2}}{X} \frac{N_{2}}{X} & \frac{N_{2}}{X} \frac{N_{3}}{X} \\ \frac{N_{3}}{X} \frac{N_{1}}{X} & \frac{N_{3}}{X} \frac{N_{2}}{X} & \frac{N_{3}}{X} \frac{N_{3}}{X} \end{pmatrix} dX$$

and load vector f as follows

$$f_i = \int f(x) N_i(x) dx$$

where i = (1, 2, 3).

## 2.2 A More General first order Di erential Equation

#### 2.2.2 Quadratic Finite Elements

Similarly from (2.19), apply quadratic finite elements and after applying all the calculations, we get the matrix equation

$$K\underline{U} = f$$

where K is the assembly of element matrices

$$K_{ij}^{e} = \int p(x) \begin{pmatrix} \frac{N_{1}}{x} - \frac{N_{1}}{x} & \frac{N_{1}}{x} - \frac{N_{2}}{x} & \frac{N_{1}}{x} - \frac{N_{3}}{x} \\ \frac{N_{2}}{x} - \frac{N_{1}}{x} & \frac{N_{2}}{x} - \frac{N_{2}}{x} - \frac{N_{2}}{x} - \frac{N_{2}}{x} - \frac{N_{2}}{x} \\ \frac{N_{3}}{x} - \frac{N_{1}}{x} - \frac{N_{3}}{x} - \frac{N_{2}}{x} - \frac{N_{3}}{x} - \frac{N_{3}}{x} - \frac{N_{3}}{x} \end{pmatrix} dx$$

and

$$f_i = \int_0^1 f(x) N_i(x) dx$$

is a load vector.

# Chapter 3

<u>dy</u>

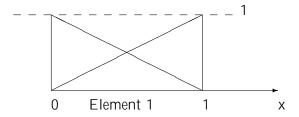


Figure 3.2: linear finite elements for one element

and load vectors for  $f(x) = x^2$  are

$$f_0 = \int_0^1 (1-x)x^2 dx = \frac{1}{12}$$

$$f_1 = \int_0^1 x^3 dx = \frac{1}{4}$$

By solving the test problem, we get approximate value of velocity potential U shown in table (3.1).

Table 3.1: Results for equation  $\frac{d^2u}{dx^2} = x$  and  $x^2$  for one Element.

x value	Exact $f(x)=x$	LFE $f(x)=x$	Error (u-U)	Exact $f(x)=x^2$	LFE $f(x) = x^2$	error (u-U)
0	-1.33333	-1.16667	-0.166667	-1.08333	-1.5	0.416667
1	0	0	0	0	0	0

#### · Sti ness Matrix and load vector for Two element

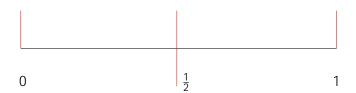


Figure 3.3: Linear finite element for Two elements.

,

$$f_1 = \int_0^{\frac{1}{2}} (2x)x^2 dx + \int_{\frac{1}{2}}^1 (2-2x)x^2 dx = \frac{7}{48}$$

and

$$f_2 = \int_{\frac{1}{2}}^{1} (2x - 1)x^2 dx = \frac{17}{96}$$

Similarly if f(x) = x the load vector is

$$f_i = \left(\begin{array}{ccc} \frac{1}{24} & \frac{1}{4} & \frac{5}{24} \end{array}\right)^T$$

The solution for U is shown in table (3.2)

Table 3.2: Results for equation  $\frac{d^2u}{dx^2} = x$  and  $\frac{x^2}{x^2}$  of Two Element.

x value	Exact f(x)=x	LFE $f(x)=x$	Error (u-U)	Exact $f(x) = x^2$	LFE $f(x) = x^2$	error (u-U)
0	-1.33333	-1.16667	-0.166667	-1.08333	-1.08333	2.22045e-016
0.5	-0.791667	-0.645833	-0.145833	-0.578125	-0.578125	1.11022e-016
1	0	0	0	0	0	0

.

#### 3.1. LINEAR FINITE ELEMENTS

29

and the load vector is

$$f_0 = \int_0^{\frac{1}{4}} (1 - 4x) x^2 dx = \frac{1}{768}$$

,

$$f_1 = \int_0^{\frac{1}{4}} (4x) x^2 dx + \int_{\frac{1}{4}}^{\frac{1}{2}} (2-4x) x^2 dx = \frac{7}{384}$$

$$f_2 = \int_{\frac{1}{4}}^{\frac{1}{2}} (4x - 1) x^2 dx + \int_{\frac{1}{2}}^{\frac{3}{4}} (3-4x) x^2 dx = \frac{25}{384}$$

$$f_3 = \int_{\frac{1}{2}}^{\frac{3}{4}} (4x - 2) x^2 dx + \int_{\frac{3}{4}}^{1} (4 - 4x) x^2 dx = \frac{55}{384}$$

and

$$f_4 = \int_{\frac{3}{4}}^{1} (4x - 3)x^2 dx = \frac{27}{256}$$

The load vector f is when f(x) = x is

$$f_i = \begin{pmatrix} \frac{1}{96} & \frac{1}{16} & \frac{1}{8} & \frac{3}{8} & \frac{11}{96} \end{pmatrix}^T$$

Table 3.3: Results for equation  $o^2 u$ 



Figure 3.6: Linear finite element for sixteen elements.

Table 3.5: Results for equation  $\frac{d^2u}{dx^2} = x^2$  of Sixteen Element.

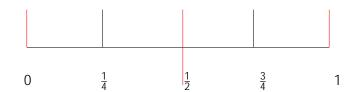


Figure 3.7: Quadratic finite element for Two elements.

$$N_1(x) = 8(x - \frac{3}{4})($$

$$N_2(x) = -64(x - \frac{1}{2})(x - \frac{3}{4}),$$
  

$$N_3(x) = 32(x - \frac{1}{2})(x - \frac{5}{8})$$

4. Fourth Element

$$N_1(x) = 32(x - \frac{7}{8})(x - 1),$$

$$N_2(x) = -64(x - \frac{3}{4})(x - 1),$$

$$N_3(x) = 32(x - \frac{3}{4})(x - \frac{7}{8})$$

For each element, the sti ness matrix is

$$\mathcal{K}^e = \begin{pmatrix} \frac{28}{3} & \frac{-32}{3} & \frac{4}{3} \\ \frac{-32}{3} & \frac{64}{3} & \frac{-32}{3} \\ \frac{4}{3} & \frac{-32}{3} & \frac{28}{3} \end{pmatrix}$$

and load vectors for f(x) = x and  $f(x) = x^2$  are

$$f_i^1 = \begin{bmatrix} 0 & \frac{1}{48} & \frac{1}{96} & \frac{1}{16} & \frac{1}{48} & \frac{5}{48} & \frac{1}{32} & \frac{7}{48} & \frac{1}{24} \end{bmatrix}^T$$

and

$$f_i^2 = \begin{bmatrix} \frac{-1}{3840} & \frac{1}{320} & \frac{3}{1280} & \frac{23}{960} & \frac{21}{320} & \frac{89}{3540} & \frac{41}{320} & \frac{53}{1280} \end{bmatrix}^T$$

The matrix after assembly is

Table (3.7) gives the solution for four elements

and

$$f_i^2 = \begin{bmatrix} \frac{-1}{30720} & \frac{1}{2560} & \frac{3}{10240} & \frac{23}{7680} & \frac{3}{10240} & \frac{21}{2560} & \frac{89}{30720} & \frac{41}{2560} & \frac{53}{10240} & \frac{203}{7680} & \frac{83}{10240} \\ \frac{101}{2560} & \frac{359}{30720} & \frac{141}{2560} & \frac{163}{10240} & \frac{563}{7680} & \frac{213}{10240} \end{bmatrix}^T$$

Table 3.8: Results for equation  $\frac{d^2u}{dx^2} = x$  and  $x^2$  for eight Element.

Х	Exact (x)	QFE (x)	Error (x)	Exact (x²)	QFE (x <sup>2</sup> )	Error (x <sup>2</sup> )
0	-1.33333	-1.13688	-0.196452	-1.08333	-1.06904	-0.0142904
0.0625	-1.27075	-1.07434	-0.196411	-1.02083	-1.00654	-0.0142901
0.125	-1.20768	-1.01156	-0.196126	-0.958313	-0.944023	-0.0142904
0.1875	-1.14364	-0.948446	-0.19519	-0.89573	-0.881459	-0.0142718
0.25	-1.07813	-0.884603	-0.193522	-0.833008	-0.818754	-0.0142537
0.3125	-1.01066	-0.820109	-0.190552	-0.770039	-0.755944	-0.0140948
0.375	-0.940755	-0.754395	-0.186361	-0.706685	-0.692749	-0.0139364
0.4375	-0.86792	-0.687703	-0.180216	-0.64278	-0.629184	-0.0135963
0.5	-0.791667	-0.619303	-0.172363	-0.578125	-0.564868	-0.0132568
0.5625	-0.711507	-0.549601	-0.161906	-0.512491	-0.499897	-0.0125933
0.625	-0.626953	-0.477702	-0.149251	-0.445618	-0.433687	-0.0119303
0.6875	-0.537516	-0.404175	-0.133341	-0.377216	-0.366456	-0.0107602
0.75	-0.442708	-0.327962	-0.114746	-0.306966	-0.297375	-0.00959066
0.8125	-0.342041	-0.250061	-0.09198	-0.234516	-0.226826	-0.00769018
0.875	-0.235026	-0.170573	-0.0644531	-0.159485	-0.153695	-0.0057902
0.9375	-0.121175	-0.0857747	-0.0354004	-0.0814603	-0.0785655	-0.00289485
1	0	0	0	0	0	0



Figure 3.10: Quadratic finite element for sixteen elements.

For each element, the sti ness matrix is

$$\mathcal{K}^e = \begin{pmatrix} \frac{112}{3} & \frac{-128}{3} & \frac{16}{3} \\ \frac{-128}{3} & \frac{256}{3} & \frac{-128}{3} \\ \frac{16}{3} & \frac{-128}{3} & \frac{112}{3} \end{pmatrix}$$

and load vectors for f(

#### 3.3 A More General 1-D Di erential Equation

Now consider the problem

$$-\frac{d}{dx}\left((2x+1)\frac{du}{dx}\right) = x^2\tag{3.3}$$

in (0,1) with artificial boundary conditions  $\frac{du}{dx} = 1$  at x = 0 and u = 0 at x = 1. This is representative of the moving mesh movement equation.

#### 3.3.1 Linear Finite Elements

So by using the approach discussed in chapter 2, we can find sti ness and load vector as shown below.

#### · Solution for One element

Sti ness matrix for one elemnt with h = 1 and p(x) = 2x + 1 is

$$K = \frac{1}{h^2} \int_0^1 p(x) \frac{d^i}{dx} dx$$

$$K_2^e = \frac{1}{h^2} \int_{\frac{1}{2}}^1 p(x) \frac{d}{dx} \frac{d}{dx} \frac{d}{dx} dx = \begin{pmatrix} 5 & -5 \\ -5 & 5 \end{pmatrix}$$

and load vectors are

$$f_0 = \int_0^{\frac{1}{2}} (1 - 2x) x^2 dx = \frac{1}{96}$$

$$f_1 = \int_0^{\frac{1}{2}} 2x^3 dx + \int_{\frac{1}{2}}^1 (2 - 2x)x^2 dx = \frac{7}{48}$$

$$f_2 = \int_{\frac{1}{2}}^{1} (2x - 1)x^2 dx = \frac{7}{48}$$

$$K_3^e = \frac{1}{h^2} \int_{\frac{1}{2}}^{\frac{3}{4}} p(x) \frac{d}{dx} \frac{d}{dx} \frac{d}{dx} dx = \begin{pmatrix} 9 & -9 \\ -9 & 9 \end{pmatrix}$$

$$K_4^e = \frac{1}{h^2} \int_{\frac{3}{4}}^1 p(x) \frac{d}{dx} \frac{d}{dx} \frac{d}{dx} dx = \begin{pmatrix} 11 & -11 \\ -11 & 11 \end{pmatrix}$$

and load vectors are

$$f_0 = \int_0^{\frac{1}{4}} (1 - 4x) x^2 dx = \frac{1}{768}$$

$$f_1 = \int_0^{\frac{1}{4}} 4x^3 dx + \int_{\frac{1}{4}}^{\frac{1}{2}} (2 - 4x) x^2 dx = \frac{7}{384}$$

$$f_2 = \int_{\frac{1}{4}}^{\frac{1}{2}} (4x - 1) x^2 dx + \int_{\frac{1}{2}}^{\frac{3}{4}} (3 - 4x) x^2 dx = \frac{25}{384}$$

$$f_3 = \int_{\frac{1}{2}}^{\frac{3}{4}} (4x - 2) x^2 dx + \int_{\frac{3}{4}}^{1} (4 - 4x) x^2 dx = \frac{55}{384}$$

$$f_4 = \int_{\frac{3}{2}}^{1} (4x - 3) x^2 dx = \frac{27}{256}$$

The sti ness matrix for four elements is

$$K = \begin{pmatrix} 5 & -5 & 0 & 0 & 0 \\ -5 & 12 & -7 & 0 & 0 \\ 0 & -7 & 16 & -9 & 0 \\ 0 & 0 & -9 & 20 & -11 \\ 0 & 0 & 0 & -11 & 11 \end{pmatrix}$$

Table 3.12: Results for equation  $-\frac{d}{dx}\left((2x+1)\frac{du}{dx}\right)=x^2$  for Four Element.

Exact values (u)	Linar Finite values (U)	Error (u-U)
-0.516638	-0.511708	-0.00493015
-0.314139	-0.311968	-0.00217054
-0.172985	-0.171901	-0.00108365
-0.0706532	-0.0701941	-0.000459115
0	0	0
	-0.516638 -0.314139 -0.172985	-0.516638 -0.511708 -0.314139 -0.311968 -0.172985 -0.171901

Similarly we can find solutions for eight and sixteen elements.

#### 3.3.2 Quadratic Finite Elements

The solution for equation (3.3) can be found by using the same technique used for first test problem but for sti ness element matrix, we need to multiply the integral of each entry of the sti ness element matrix before integrating.

#### Solution for Two Elements

So the sti ness matrix for two elements is

$$K = \begin{pmatrix} 5 & -5 & 0 & 0 & 0 \\ -5 & 12 & -7 & 0 & 0 \\ 0 & -7 & 16 & -9 & 0 \\ 0 & 0 & -9 & 20 & -11 \\ 0 & 0 & 0 & -11 & 11 \end{pmatrix}$$

So we use the same load vector for  $f(x) = x^2$  in quadratic finite elements as used before in this chapter. The solution is shown in Table (3.13)

Table 3.13: Results for equation  $-\frac{d}{dx}\left((2x+1)\frac{du}{dx}\right)=x^2$  for Two Element.

x values	Exact values (u)	Linar Finite values (U)	Error (u-U)
0	-0.516638	-0.520043	0.00340488
0.25	-0.314139	-0.31824	0.00410118
0.5	-0.172985	-0.176774	0.00378869
0.75	-0.0706532	-0.0723606	0.0017074
1	0	0	0

#### Solution for Four Elements

The sti ness matrix for four elements is

$$K = \begin{pmatrix} 31 & -36 & 5 & 0 & 0 & 0 & 0 & 0 & 0 \\ -36 & 80 & -44 & 0 & 0 & 0 & 0 & 0 & 0 \\ 5 & -44 & 84 & -52 & 7 & 0 & 0 & 0 & 0 \\ 0 & 0 & -52 & 112 & -60 & 0 & 0 & 0 & 0 \\ 0 & 0 & 7 & -60 & 112 & -68 & 9 & 0 & 0 \\ 0 & 0 & 0 & 0 & -68 & 144 & -76 & 0 & 0 \\ 0 & 0 & 0 & 0 & 9 & -76 & 140 & -84 & 11 \\ 0 & 0 & 0 & 0 & 0 & 0 & -84 & 176 & -92 \\ 0 & 0 & 0 & 0 & 0 & 0 & 11 & -92 & 81 \end{pmatrix}$$

We get the solution as shown in Table (3.14)

Table 3.14: Results for equation  $-\frac{d}{dx}\left((2x+1)\frac{du}{dx}\right) = x^2$  for Four Element.

x values	Exact values (u)	Linar Finite values (U)	Error (u-U)
0	-0.516638	-0.521588	0.00495024
0.125	-0.405083	-0.410112	0.00502911
0.25	-0.314139	-0.319118	0.00497899
0.375	-0.237867	-0.24268	0.00481295
0.5	-0.172985	-0.177631	0.00464633
0.625	-0.117608	-0.12152	0.00391259
0.75	-0.0706532	-0.0739058	0.00325257
0.875	-0.0315377	-0.0330893	0.00155158
1	0	0	0

Similarly we can find the solution for eight and sixteen elements.

## Chapter 4

# Recovery of the Solution to the first order Problem

In this chapter we describe how we can accomplish the solution of first order di erential equation i.e. recovery of velocity. In previous chapter we mentioned the approach that replaced the velocity (y) with the velocity potential (u) as  $y = \frac{du}{dx}$  and solved it for U. Now we describe the approach that gives us Y from U which is an approximation to the exact solution.

#### 4.1 Discontinuous Solution (by di erentiation)

#### Linears

We can apply different approaches to find the apprximated velocity vector (Y). One way is to get the Y values from U for each element as follows

$$Y_i = \frac{du}{dx} = \frac{U_{i+1} - U_i}{X_{i+1} - X_i}$$

Here U is piecewise linear and the Y function is piecewise constant. So Y is not continuous. We need to look for another way to go from U to Y (=dU $_{\overline{dx}}$ ) which gives us a continuous function which we also discuss in the next section.

#### Quadratics

In this case recovery of Y from U by di erentiation also gives us discontinuous func-

#### 44CHAPTER 4. RECOVERY OF THE SOLUTION TO THE FIRST ORDER PROBLEM

tion. So we need to adapt these values for each node to get continuous function which we discuss in next section.

#### 4.2 Continuous Solution

Consider the following method to find the continuous solution for linear finite elements,

#### 4.2.1 Least Squares for Linears

Let's consider the following least square approach

$$\left\| y - \frac{dU}{dx} \right\|^2 = \int_0^1 \left( Y - \frac{dU}{dx} \right)^2 dx$$

Minimise it over Y, where  $Y = \sum \bar{y}_{j-j}$  is continuous, requiring minimization of

$$\int_0^1 \left( \sum_{j=0}^1 \bar{y}_j \ j - \frac{dU}{dx} \right)^2 dx$$

. Minimise over  $\bar{y}$  values,

$$\frac{d}{d\bar{y}_j} \left( \int_0^1 \sum_{j=0}^1 \bar{y}_j \ j - \frac{dU}{dx} \right)^2 dx = 0$$

and generally, it is

$$\int_0^1 \left( \sum_j \bar{y}_j \ j - \frac{dU}{dx} \right) \ j dx = 0$$

The above equation can be written in the form

$$\sum_{j} \left( \int_{0}^{1} _{j} dx \right) \bar{y}_{j} - \int_{0}^{1} _{j} \frac{dU}{dx} dx = 0$$

and in matrix form as

$$M\bar{y} = g$$

45

where M is the element mass matrix. For one element  $M^e = h \begin{pmatrix} \frac{1}{3} & \frac{1}{6} \\ \frac{1}{6} & \frac{1}{3} \end{pmatrix}$ ,  $\underline{\underline{y}}$  is a velocity vector and

$$g_{i}^{e} = \frac{dU}{dx} \int_{0}^{1} i dx = \frac{1}{2} h \frac{dU}{dx} = \begin{pmatrix} \frac{1}{2} (\frac{U_{1} - U_{0}}{x_{1} - x_{0}}) \\ \frac{1}{2} (\frac{U_{1} - U_{i}}{x_{1} - x_{i}}) \\ \dots \\ \frac{1}{2} (\frac{U_{n} - U_{n-1}}{x_{n} - x_{n-1}}) \end{pmatrix}$$

We can get an approximation to the velocity vector by applying the approach discussed above. There are some solutions in section (4.3) for the test problems discussed in chapter 3.

#### 4.2.2 For Quadratics

After finding the values of  $\underline{U}$ 

#### 46CHAPTER 4. RECOVERY OF THE SOLUTION TO THE FIRST ORDER PROBLEM

Table 4.1: Linear finite elements to solve equation  $\frac{dy}{dx} = x$  and  $x^2$  for 2 elements.

Х	y = Exact(f(x) = x)	Y = LFE(f(x) = x)	Error(x)	$y = Exact (f(x) = x^2)$	$Y = LFE(f(x) = x^2)$	Error(x <sup>2</sup> )
0	1	0.973958	0.0260417	1	0.973958	0.0260417
0.5	1.125	1.08333	0.0416667	1.04167	1.08333	-0.0416667
1	1.5	1.19271	0.307292	1.33333	1.19271	0.140625

Table 4.2: Linear finite elements to solve equation  $\frac{dy}{dx} = x$  and  $x^2$  for 4 elements.

Х	y = Exact(f(x) = x)	Y = LFE(f(x) = x)	Error(x)	$y = Exact (f(x) = x^2)$	$Y = LFE(f(x) = x^2)$	Error(x <sup>2</sup> )
0	1	0.998512	0.0014881	1	0.998512	0.0014881
0.25	1.03125	1.00688	0.0243676	1.00521	1.00688	-0.00167411
0.5	1.125	1.03646	0.0885417	1.04167	1.03646	0.00520833
0.75	1.28125	1.15978	0.121466	1.14063	1.15978	-0.0191592
1	1.5	1.2619	0.238095	1.33333	1.2619	0.0714286

Table 4.3: Linear finite elements to solve equation  $\frac{dy}{dx} = x$  and  $x^2$  for 8 elements.

Х	y = Exact(f(x) = x)	Y = LFE(f(x) = x)	Error(x)	$y = Exact (f(x) = x^2)$	$Y = LFE(f(x) = x^2)$	Error(x <sup>2</sup> )
0	1	0.999904	9.58824e-005	1	0.999904	9.58824e-005
0.125	1.00781	1.00068	0.00713245	1.00065	1.00068	-2.90044e-005
0.25	1.03125	1.00519	0.0260618	1.00521	1.00519	2.01353e-005
0.375	1.07031	1.01763	0.0526828	1.01758	1.01763	-5.15368e-005
0.5	1.125	1.04148	0.0835193	1.04167	1.04148	0.000186012
0.625	1.19531	1.08207	0.11324	1.08138	1.08207	-0.000692511
0.75	1.28125	1.13804	0.143209	1.14063	1.13804	0.00258403
0.875	1.38281	1.23295	0.149862	1.22331	1.23295	-0.00964361
1	1.5	1.29734	0.202657	1.33333	1.29734	0.0359904

Table 4.4: Linear finite elements to solve equation  $\frac{dy}{dx} = x$  and  $x^2$  for 16 elements.

Х	y = Exact(f(x) = x)	Y = LFE(f(x) = x)	Error(x)	$y = Exact (f(x) = x^2)$	$Y = LFE(f(x) = x^2)$	Error(x <sup>2</sup> )
0	1	2.366	-1.366	1	2.366	-1.366
0.0625	1.00195	0.634063	0.36789	1.00008	0.634063	0.366018
0.125	1.00781	1.09873	-0.0909128	1.00065	1.09873	-0.0980742
0.1875	1.01758	0.975918	0.0416598	1.0022	0.975918	0.0262789
0.25	1.03125	1.01225	0.0190003	1.00521	1.01225	-0.00704141
0.3125	1.04883	1.00829	0.0405423	1.01017	1.00829	0.00188673
0.375	1.07031	1.01808	0.0522289	1.01758	1.01808	-0.000505516
0.4375	1.0957	1.02778	0.067925	1.02791	1.02778	0.000135334
0.5	1.125	1.0417	0.0832975	1.04167	1.0417	-3.58178e-005
0.5625	1.1582	1.05932	0.0988849	1.05933	1.05932	7.9377e-006
0.625	1.19531	1.08138	0.113936	1.08138	1.08138	4.067e-006
0.6875	1.23633	1.10834	0.127987	1.10832	1.10834	-2.42057e-005
0.75	1.28125	1.14053	0.140718	1.14063	1.14053	9.27558e-005
0.8125	1.33008	1.17914	0.150939	1.17879	1.17914	-0.000346818
0.875	1.38281	1.22201	0.1608	1.22331	1.22201	0.00129451
0.9375	1.43945	1.27949	0.159964	1.27466	1.27949	-0.00483124
1	1.5	1.3153	0.184697	1.33333	1.3153	0.0180304

#### 2. Linear Solution for Second Test problem

We fixed the error occured in finding the solution of the second test problem by applying linear finite elements for moving mesh. So the following tables (4.5), (4.6), (4.7) and (4.8) show the results for exact velocity y and approximated velocity Y recovered from the velocity ptential U. All the tables are self explanatory, showing results for 2, 4, 8, and 16 elements.

Table 4.5: Results by solving equation  $-\frac{d}{dx}((2x+1)y) = x^2$  for 2 elements.

x values	Exact values (y)	Linear values (Y)	Error(y-Y)
0	1	0.740278	0.259722
0.5	0.479167	0.498611	-0.0194444
1	0.222222	0.256944	-0.0347222

Table 4.6: Results by solving equation  $-\frac{d}{dx}((2x+1)y) = x^2$  for 4 elements.

x values Exact values (y)		Exact values (y)	Linear values (Y)	Error(y-Y)	
•	0	1	0.854184	0.145816	
	0.25	0.663194	0.688506	-0.025312	
	0.5	0.479167	0.469468	0.00969817	
	0.75	0.34375	0.334909	0.00884075	
	1	0.222222	0.25371	-0.0314879	

Table 4.7: Results by solving equation  $-\frac{d}{dx}((2x+1)y) = x^2$  for 8 elements.

	<u> </u>	ux ··	<del>.,,,</del>
x values	Exact values (y)	Linear values (Y)	Error(y-Y)
0	1	0.925543	0.074457
0.125	0.799479	0.815147	-0.0156674
0.25	0.663194	0.656595	0.00659966
0.375	0.561384	0.561588	-0.000204438
0.5	0.479167	0.478101	0.00106524
0.625	0.408275	0.407409	0.000866366
0.75	0.34375	0.344444	-0.000693876
0.875	0.282434	0.277335	0.00509873
1	0.22222	0.239135	-0.0169126

49

Table 4.10: Results by solving equation  $\frac{dy}{dx}$  with f(x) = x and  $f(x) = x^2$  for 4 Elements.

			u, t			
Х	y = Exact (f(x) = x)	Y = QFE(f(x) = x)	Error (x)	$y = Exact (f(x) = x^2)$	$Y = QFE (f(x) = x^2)$	Error (x <sup>2</sup> )
0	1	0.994792	0.00520833	1	0.998958	0.00104167
0.125	1.00781	1.01042	-0.00260417	1.00065	1.0013	-0.000651042
0.25	1.03125	1.02604	0.00520833	1.00521	1.00365	0.0015625
0.375	1.07031	1.0625	0.0078125	1.01758	1.01562	0.00195313

51

#### 2. Quadratic Solution for Second Test Problem

The following tables (4.13), (4.14), (4.15) and (4.16) give us the results for 2, 4, 8 and 16 elements by using quadratic approach.

#### 52CHAPTER 4. RECOVERY OF THE SOLUTION TO THE FIRST ORDER PROBLEM

Table 4.15: Results by solving equation  $-\frac{d}{dx}((2x+1)y) = x^2$  for 8 elements.

x values	Exact values (y)	Quadratic values (Y)	Error(y-Y)
0	1	0.991845	0.0081547
0.0625	0.888817	0.892426	-0.00360984
0.125	0.799479	0.793007	0.00647168
0.1875	0.725675	0.727765	-0.00208987
0.25	0.663194	0.659971	0.0032238
0.3125	0.609125	0.61174	-0.00261577
0.375	0.561384	0.560897	0.000486572
0.4375	0.518446	0.521957	-0.00351112
0.5	0.479167	0.480754	-0.00158723
0.5625	0.44267	0.448019	-0.00534887
0.625	0.408275	0.412336	-0.00406035
0.6875	0.375445	0.383522	-0.00807682
0.75	0.34375	0.350878	-0.007128
0.8125	0.312841	0.324515	-0.0116744
0.875	0.282434	0.293326	-0.010892
0.9375	0.252293	0.268426	-0.0161336
1	0.222222	0.237632	-0.0154098

Table 4.16: Results by solving equation  $-\frac{d}{dx}((2x+1)y) = x^2$  for 16 elements.  $\frac{x \text{ values}}{x \text{ values}}$  Exact values (y) Quadratic values (Y) Error(y-Y)

x values	Exact values (y)	Quadratic values (Y)	Error(y-Y)
0	1	0.997705	0.00229458
0.03125	0.941167	0.942245	-0.00107789
0.0625	0.888817	0.886784	0.0020324
0.09375	0.841874	0.842661	-0.000787368
0.125	0.799479	0.798074	0.00140485
0.15625	0.760936	0.761631	-0.000695042
0.1875	0.725675	0.724777	0.000897804
0.21875	0.693225	0.694016	-0.000790709
0.25	0.663194	0.662797	0.000397904
0.28125	0.635254	0.636327	-0.00107276
0.3125	0.609125	0.609288	-0.000163062
0.34375	0.584569	0.586112	-0.00154289
0.375	0.561384	0.562212	-0.000828374
0.40625	0.539394	0.541598	-0.0022039
0.4375	0.518446	0.520073	-0.00162671
0.46875	0.498409	0.501468	-0.00305881
0.5	0.479167	0.481744	-0.00257778
0.53125	0.460617	0.464727	-0.00411046
0.5625	0.44267	0.446366	-0.00369557
0.59375	0.425246	0.430608	-0.00536141
0.625	0.408275	0.413266	-0.00499026
0.65625	0.391694	0.398508	-0.00681386
0.6875	0.375445	0.381915	-0.00646945
0.71875	0.359479	0.367949	-0.00846977
0.75	0.34375	0.351889	-0.00813891
0.78125	0.328216	0.338547	-0.0103308
0.8125	0.312841	0.322844	-0.0100031
0.84375	0.29759	0.309989	-0.0123983
0.875	0.282434	0.294499	-0.0120656
0.90625	0.267343	0.282017	-0.0146735
0.9375	0.252293	0.266622	-0.0143291
0.96875	0.23726	0.254417	-0.0171575
1	0.222222	0.239018	-0.0167959

## Chapter 5

## Discussion

Comparison of the results.

### 5.1 Exact solution for y

First Problem
 To find the exact solution of

dy

$$u = \frac{x^3}{3} + x - \frac{4}{3} \tag{5.4}$$

the exact solution for *u*.

Let us consider  $f(x) = x^2$ , giving

$$\frac{du^2}{dx^2} = x^2 \tag{5.5}$$

Now by integrating (5.5), the exact solution for y is

$$y = \frac{x^3}{3} + 1 \tag{5.6}$$

and for *u* is

$$u = \frac{x^4}{12} + x - \frac{13}{12} \tag{5.7}$$

•

5.2. RESULTS 55

#### 5.2 Results

#### 5.2.1 Linear and Quadratic continuous Solution for y (Problem-1)

All the graphs shown below give us enough information to understand about the results. By comparison of linear and quadratic results it is clear that linear approach is not good as compared to quadratic in case of first test problem. Quadratic finite elements gives us better results.

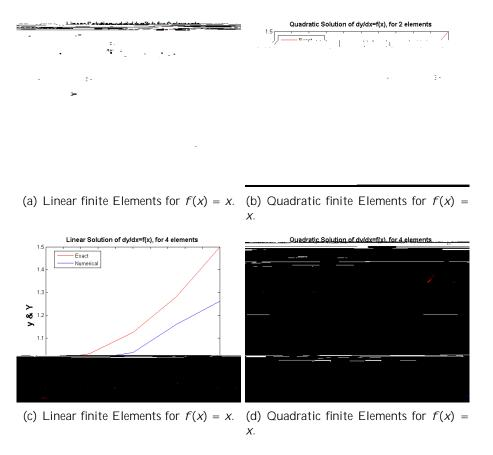


Figure 5.1: Graphs showing the results for linear and quadratic finite elements of first test problem for 2 and 4 elemets.




Figure 5.2: Graphs showing the results for linear and quadratic finite elements of first test problem for 8 and 16 elemets.

5.2. RESULTS 57

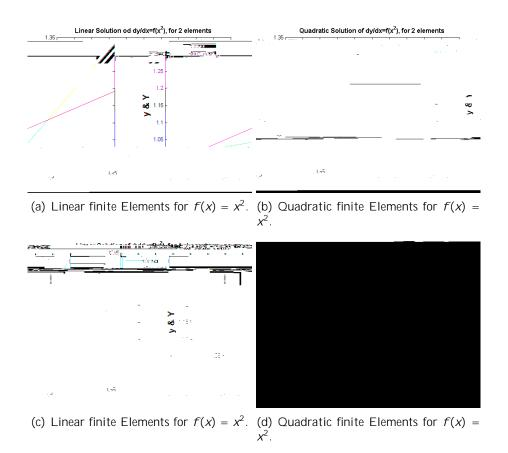

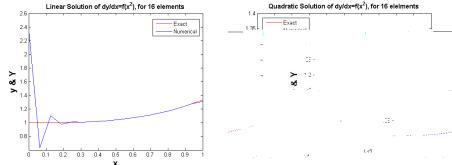


Figure 5.3: Graphs showing the results for linear and quadratic finite elements of first test problem for 2 and 4 elemets.





(c) Linear finite Elements for  $f(x) = x^2$ . (d) Quadratic finite Elements for  $f(x) = x^2$ .

5.2. RESULTS 59

#### 5.2.2 Linear and Quadratic continuous Solution for y (Problem-2)

The comparison of the results for linear and quadratic finite elements of second test problem tells us

- Graphs show that numerical values for Y get better as we increase the number of elements.
- Linear results are really good except for end values for 16 elements.
- Quadratic results are better at the start of any number of elements.




Figure 5.5: Graphs showing the results for linear and quadratic finite elements of second test problem for 2 and 4 elemets.

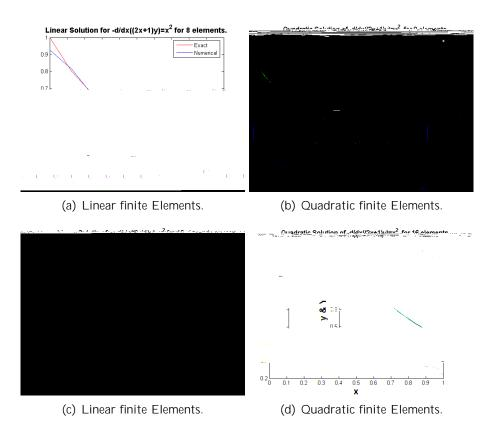


Figure 5.6: Graphs showing the results for linear and quadratic finite elements of second test problem for 8 and 16 elemets.

#### 5.3 Conclusion

We have showed that when linear elements approach does not work very well to recover the values of velocity (Y

5.4. FUTURE WORK 61

ential equations as well as the Sturn-Liouiville type di erential equations. In this chapter we solved test problems to investigate the numerical results.

Chapter Four introduced the results for moving boundary and discussed the possible behaviour that can arise as the boundary moves. We also discussed the numerical results of the test problem and compared them with the exact solutions to investigate the errors.

#### 5.4 Future Work

Our next target is to find the solutions for higher order di erential equations.

## Bibliography

[1]